



ELEVA Absolute Return Europe - Class R

28/03/2024 Monthly report

Investment objective and approach

- · Aiming to achieve an absolute return over the medium term through capital growth
- Investing primarily in European equities and equity related securities on both a long and short basis
- · Differentiated and disciplined bottom up investment philosophy complemented by a macroeconomic overlay to support sector positioning
- Flexible net exposure between -10 and +50% driven by fundamental idea generation and market volatility
- Recommended investment horizon : ≥ 5 years

Key figures

Net Asset Value 151.72€ **Total Fund Assets** 3 710 499 937 €

Risk Indicator

LOWER RISK HIGHER RISK								
1		3	4	5	6	7		

Fund characteristics

Manager: Eric Bendahan

Legal structure: Luxembourg SICAV - UCITS

Fund launch date: 30/12/2015 Share class launch date: 30/12/2015 ISIN Code: 1U1331973468

Bloomberg Ticker: ELEARER LX

Classification: European Long/Short Equity

Reference currency: EUR **Distribution policy:** Accumulation Valuation frequency: Daily

Administrative information

Custodian: HSBC Continental Europe, Luxembourg Fund admin: HSBC Continental Europe, Luxembourg Management company: ELEVA Capital SAS Subscription / redemption cutoff: 12:00 CET Subscription / redemption settlement: T+2

Fees

Subscription fees: Up to 3% **Redemption fees: 0%** Management fees: 1%

Performance fees: 20% of any excess return the NAV achieves over the High Water Mark

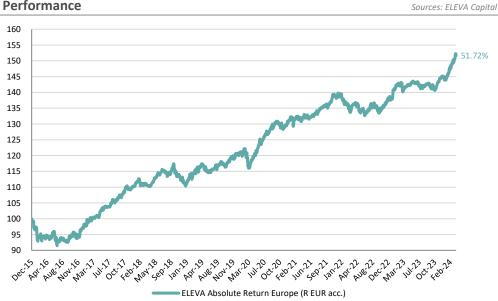
Contact

Axel Plichon, Head of Business Development axel.plichon@elevacapital.com

This document should be read in conjunction with the prospectus and relevant KIDs which are available on our website www.elevacapital.com.

Past performance is no guarantee of future results. The UCITS Fund does not benefit from any guarantee or protection, so the initial invested capital may not be fully repaid.

Performance



Calendar year performance

	Jan	Feb	Mar	Apr	May	Jun	Jul	Aug	Sep	Oct	Nov	Dec	Year
2024	0.57%	2.10%	1.81%										4.54%
2023	3.19%	0.26%	-0.68%	0.56%	0.56%	0.12%	-0.78%	0.13%	-0.50%	-0.73%	2.32%	0.81%	5.30%
2022	-2.18%	-1.07%	1.02%	0.13%	-1.57%	-0.51%	1.73%	-0.60%	-1.15%	1.22%	2.06%	-0.20%	-1.20%
2021	-0.92%	1.39%	-0.31%	0.49%	0.20%	0.58%	1.04%	0.81%	0.04%	1.86%	0.10%	0.98%	6.42%
2020	-0.65%	-0.37%	-1.42%	2.41%	2.41%	1.69%	0.96%	2.22%	0.54%	-1.15%	0.33%	1.51%	8.72%
2019	2.66%	0.77%	0.37%	1.30%	-1.53%	0.30%	1.23%	0.83%	-0.54%	0.64%	1.71%	0.53%	8.52%
2018	1.92%	-1.23%	-0.39%	0.53%	1.96%	1.04%	0.26%	-0.24%	1.76%	-2.24%	-1.09%	-1.41%	0.78%
2017	1.79%	0.64%	1.43%	1.64%	1.41%	0.02%	1.81%	0.67%	0.77%	2.41%	-0.45%	0.85%	13.74%
2016	-2.70%	-2.22%	-0.24%	-0.81%	2.03%	-2.51%	0.26%	-0.95%	1.67%	1.14%	-0.65%	2.41%	-2.72%

Monthly Comment

ELEVA Absolute Return Europe was up 1.81% this month.

The long book had a positive impact on performance and outperformed the move in relevant indices. Financials, materials, and health care were the main drivers of performance. Novo Nordisk reacted well to the acceleration in demand for their obesity products. Banks had a strong performance, driven by resilient net interest income and improving fee-related revenues at a time of low valuation, in our view. Unicredit, BBVA, and Intesa San Paolo contributed positively. 3i group had a well-received Capital Markets Day for their discounter retailer Action group, that had a very strong start to the year. Cyclicals were in favour and Stellantis announced a share buyback and a better than expected outlook for 2024. In the other hand, BE Semiconductor was affected by a decision by some clients to postpone their new generation of investments into hybrid bonding. Siemens and Deutsche Post warned investors of a relatively slow start to the year, with improvements expected in in the second half of 2024. The short book had a negative impact on performance, with index hedges and single name shorts contributing negatively. Consumer staples, information technology, and energy were the positive drivers of short book performance. Nevertheless, it was not enough to compensate for the negative impact of index hedges, and of single name shorts in financials, materials, and consumer discretionary.

Economic growth was uneven in 2023, with low growth in Europe and China balanced by an acceleration in the US and good developments elsewhere. Falling inflation expectations reduce the risks of a Central Bank mistake. European macroeconomic surprises are now improving in our view, leading the way to a more synchronized upturn. In that environment, we believe that corporates will still be able to grow at a moderate pace.

The proportion of Value and cyclicals in the long book increased from 51.5% to 55.1% and from 69.5% to 70.5%. Net exposure decreased slightly from 36.0% to 35.7% but gross exposure increased from 140.2% to 142.2%.

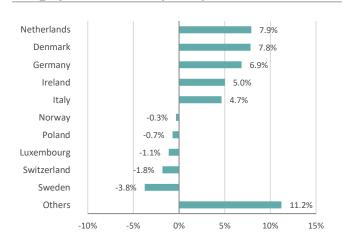
Since inception, ELEVA Absolute Return Europe was up 51.72%.

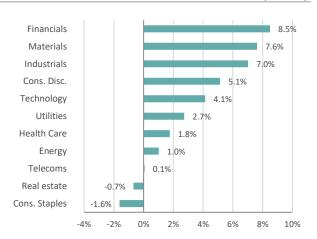
ELEVA Absolute Return Europe - Class R

Portfolio analysis

Geographic breakdown (Net %)

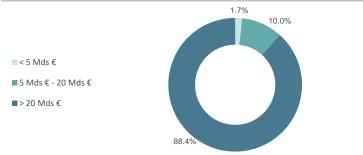
Sector breakdown (Net %)





Market Capitalisation (Long Book)

Risk measures



Indicator	Value
Equity Long Exposure	88.93%
Equity Short Exposure	53.23%
Equity Net Exposure	35.70%
Equity Gross Exposure	142.17%
Volatility (since inception)	4.46%
Sharpe ratio (since inception)	1.1
Sortino Ratio (since inception)	1.4

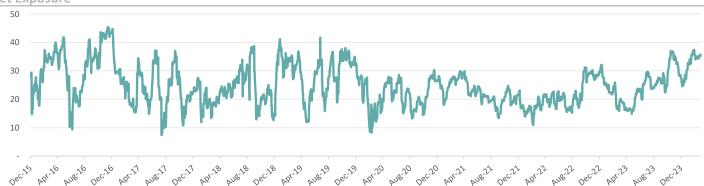
Top 5 Long Holdings

Top 5 Short Holdings

Company	Weight (%)
NOVO NORDISK A/S-B	5.10%
ASML HOLDING NV	4.99%
TOTAL SA	2.96%
UNICREDIT SPA	2.65%
SAP SE	2.63%

Indexes and Companies	Weight (%)
EUX STOXX EUROPE 600 JUN24	35.65%
FINANCIALS COMPANY	0.75%
FINANCIALS COMPANY	0.71%
FINANCIALS COMPANY	0.58%
CONS. STAPLES COMPANY	0.57%

Net Exposure



Additional data

Share class	Launch date	ISIN	Bloomberg Ticker	Distribution policy	NAV
R (EUR) dis.	26/04/2018	LU1716219503	ELARRED LX	Distribution	134.35
R (CHF) acc. Hdg	10/10/2017	LU1331973898	ELARCAH LX	Accumulation	134.62
R (GBP) acc. Hdg	08/03/2018	LU1331973542	ELARRGA LX	Accumulation	142.87
R (USD) acc. Hdg	07/02/2018	LU1331973625	ELEARUS LX	Accumulation	142.69



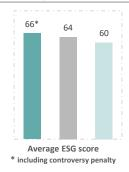
ELEVA Absolute Return Europe - Class R

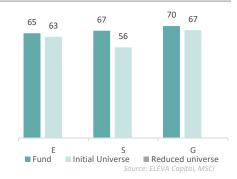
ESG data Long Book

Investment process

nb of companies Steps Initial universe (financial criterias and existence of an ESG score) 827 1. Universe post Exclusions* 2. Universe reduced by 20% of issuers with the lowest ESG score Initial universe reduction related to exclusions and ESG selection 22% 3. Portfolio post fundamental research** 45

Average scores of the three pillars with their initial universe





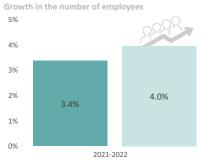
The three worst ESG ratings of the sub-fund

The three best ESG ratings of the sub-fund

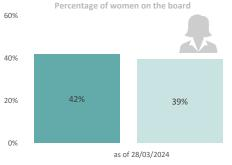
Name	Sector	Country	ESG Score
ASML HOLDING NV	Technology	Netherlands	84
SCHNEIDER ELECTRIC SE	Industrials	France	80
SSE PLC	Utilities	United Kingdom	77

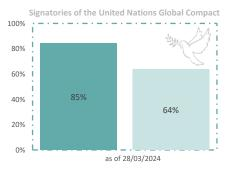
Name	Sector	Country	ESG Score
STELLANTIS NV	Cons. Disc.	Netherlands	47
RYANAIR HOLDINGS PLC	Industrials	Ireland	50
ROLLS-ROYCE HOLDINGS PLC	Industrials	United Kingdom	53

ESG Performances



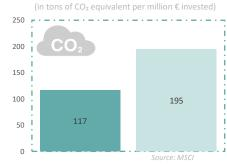


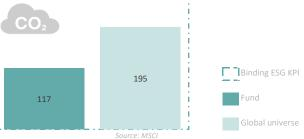












Coverage rate of ESG indicators

	Growth in the number of employees	% women on the board	% Signatories of the United Nations Global Compact	Carbon intensity	Scope 1 et 2 CO2 emissions
Fund	96%	98%	96%	98%	98%
Initial universe	89%	99%	99%	99%	99%

Legal disclaimer

This document is distributed for information purposes only and is primarily intended for subscribers of the UCI(s) presented. This is by no means a marketing document, and can not be equated with a recommendation or investment advice. This document may not be copied, distributed or communicated, directly or indirectly, to another person without the express consent of Eleva Capital. The sources used to carry out this reporting are considered reliable, however Eleva Capital declines all responsibility for any omission, error or inaccuracy. Eleva Capital accepts no responsibility for any direct or indirect losses caused by the use of the information provided in this document. The information presented in this document is simplified, for more information please refer to the Key Information Document and the prospectus of the relevant UCI available on our website (www.elevacapital.com). The figures quoted relate to past years and past performance is not a reliable indicator of future performance.

In Switzerland, the prospectus and the Key Information Document(s), the articles of association, the annual and semi-annual reports can be obtained, free of charge, at the offices of the Swiss representative and paying agent, Société Générale Paris, Zurich Branch, Talacker 50, 8001 Zurich. Société Générale Paris is registered at the Commercial Registry of the Canton of Zurich under number CH-105.273.103 pursuant to the CISA and registered with FINMA in Switzerland.



Tobacco / Nuclear weapons / Controversial weapons / Violation of the UN Global Compact or ILO conventions or UN guiding principles on Business and Human Rights or OECD guidelines for Multinational Enterprises / Coal (threshold defined by ELEVA's coal policy)

^{**} Fundamental analysis, ESG analysis (ELEVA Capital methodology) & valuation