





ELEVA Leaders Small & Mid Cap Europe - Class

28/03/2024 Monthly report

Sources: ELEVA Capital

Investment objective and approach

- · Aiming to achieve superior long-term risk adjusted returns
- · Investing primarily in small and mid-cap European companies which aim to deliver profitable growth over the long term.
- · Conviction investing using bottom-up stock picking with high active weight
- Dynamic and pragmatic approach with a growth bias
- Using a macroeconomic overlay to support sector positioning
- Recommended investment horizon: ≥ 5 years

Key figures

Net Asset Value 1 704.88 € Total Fund Assets 291,268,917 €

Risk Indicator

LOWER RISK HIGHER RISK						
1	2	3		5	6	7

Fund characteristics

Managers: Diane Bruno, Ingrid Pfyffer-Edelfelt,

Quentin Hoareau

Legal structure: Luxembourg SICAV - UCITS

Fund launch date: 18/12/2018 Share class launch date: 18/12/2018 ISIN Code: LU1920216006 **Bloomberg Ticker: ELSMIEA LX**

Classification: European Equity

Benchmark: STOXX Europe Small 200 Index

Net Return - SCXR Reference currency: EUR **Distribution policy:** Accumulation Valuation frequency: Daily

Administrative information

Custodian: HSBC Continental Europe, Luxembourg Fund admin: HSBC Continental Europe, Luxembourg Management company: ELEVA Capital SAS Subscription / redemption cutoff: 12:00 CET Subscription / redemption settlement: T+2

Fees

Subscription fees: Up to 3% Redemption fees: 0% Management fees: 0.9%

Performance fees: 15% of the outperformance to the SCXR with a relative HWM over 5 rolling years

Contact

Axel Plichon, Head of Business Development axel.plichon@elevacapital.com

This document should be read in conjunction with the prospectus and relevant KIDs which are available on our website www.elevacapital.com.

Past performance is no guarantee of future results. The UCITS Fund does not benefit from any guarantee or protection, so the initial invested capital may not be fully repaid.

Performance





Calendar year performance

Cumulative performance

	Fund	Index		Fund	Index
2018	-0.25%	-0.26%	1 month	4.22%	4.33%
2019	37.02%	29.09%	3 months	6.29%	4.26%
2020	16.45%	4.78%	6 months	13.48%	13.61%
2021	27.61%	22.85%	9 months	7.28%	10.84%
2022	-22.89%	-23.99%	1 year	5.27%	10.36%
2023	2.41%	12.34%	3 years	0.89%	1.44%
2024	6.29%	4.26%	5 years	48.18%	30.86%
			Since inception	70.49%	47.57%

Monthly Comment

Markets were up again in March: the Stoxx Europe 600 NR was up 4.04%, buoyed by the retail, banking, property, and energy sectors. The Stoxx Europe Small 200 NR was up 4.33%, driven by industrials, financials, and real estate.

Central banks (Fed, ECB, and BoE) left rates unchanged in March, with expectations still pointing to a cut in mid-2024. However, the extent and pace of the rate-cutting cycle are still uncertain. In the Eurozone, the ECB revised its inflation and GDP growth forecasts downwards. Across the pond, the Fed revised its growth forecasts upwards. For its part, the Swiss Central Bank surprised the markets by cutting its key rate from 1.75% to 1.50%, a decision justified by the fact that Swiss inflation has been steady below 2% for several months.

In March, ELEVA Leaders Small & Mid Cap Europe was up 4.22%, buoyed by strong performance from industrials, consumer discretionary, and financial names. In terms of stock picking, the fund was helped by the good results of D'leteren, Spie and Fuchs Petrolub, while Elis and GTT suffered from profit-taking despite good publications.

The fund remains predominantly exposed to cyclical growth (62%), keeping a focus on companies with healthy balance sheets that are capable of generating profitable growth in 2024.

Since inception, ELEVA Leaders Small Mid Cap Europe is up 70.49% vs the STOXX Europe Small 200 NR up 47.57%, an outperformance of 2 292 basis points.

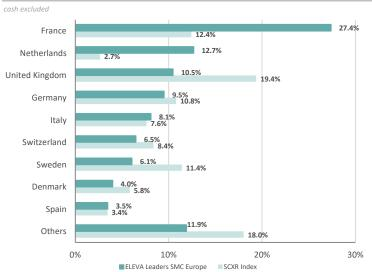
ELEVA Leaders Small & Mid Cap Europe - Class I

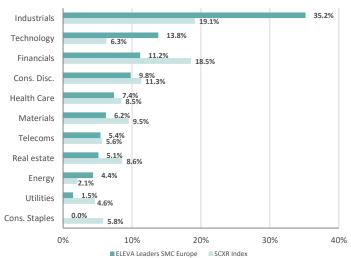
Portfolio analysis

Geographic breakdown

Sector breakdown







Market capitalisation

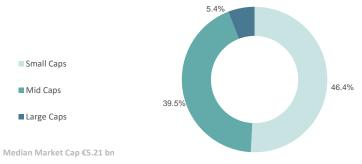
Risk Indicators

Benchmark

19.33%

0.37

0.46



Fund	
88.55%	
16.57%	
0.78	
7.89%	
0.61	
0.76	
0.38	
	88.55% 16.57% 0.78 7.89% 0.61 0.76

* since inception

The market cap classification is defined according to each holding membership to the Stoxx Europe Total Market size indices: Stoxx Europe Total Market Large, Stoxx Europe Total Market Mid and Stoxx Europe Total Market Small.

Top 5 Holdings

Company	Sector	Country	Weight	ESG Score**
SPIE SA	Industrials	France	4.76%	70
ELIS SA	Industrials	France	4.46%	70
ARCADIS NV	Industrials	Netherlands	3.54%	78
D'IETEREN SA/NV	Cons. Disc.	Belgium	2.95%	59
EURONEXT NV	Financials	Netherlands	2.83%	69

** ELEVA proprietary score from 0 to 100

Top 3 contributors

Top 3 detractors

Company	Absolute Contribution	Company	Absolute Contribution
SPIE SA	55 bps	BE SEMICONDUCTOR INDUSTRIES N.V.	-15 bps
D IETEREN GROUP SA/NV	42 bps	ELIS SA	-11 bps
FUCHS SE PREF REGISTERED SHS	27 bps	AIXTRON SE	-11 bps

Additional data

Share class	Launch date	ISIN	Bloomberg Ticker	Distribution policy	NAV
I (CHF) acc. Hdg	17/01/2020	LU1920216345	ESMEIHC LX	Accumulation	1175.66
I (USD) acc. Hdg	03/02/2020	LU1920216188	ESMEIHU LX	Accumulation	1326.92

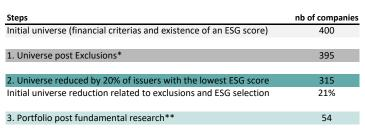


ELEVA Leaders Small & Mid Cap Europe - Class I

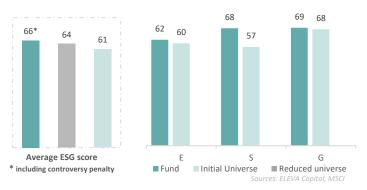
ESG data

Investment process

Average scores of the three pillars with their initial universe



- * Tobacco / Nuclear weapons / Controversial weapons / Violation of the UN Global Compact or ILO conventions or UN guiding principles on Business and Human Rights or OECD guidelines for Multinational Enterprises / Coal (threshold defined by ELEVA's coal policy)
- ** Fundamental analysis, ESG analysis (ELEVA Capital methodology) & valuation



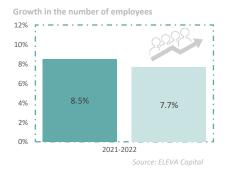
The three best ESG ratings of the sub-fund

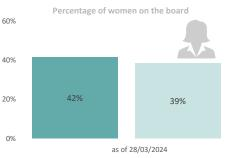
The three worst ESG ratings of the sub-fund

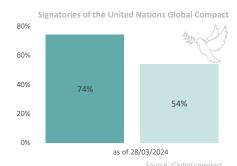
BEIJEF
NEME
RATIO
I

Name	Sector	Country	ESG Score
BEIJER REF AB	Industrials	Sweden	51
NEMETSCHEK SE	Technology	Germany	55
RATIONAL AG	Industrials	Germany	57

ESG Performances







Average carbon intensity (in tons of CO₂ equivalent per million € of sales)





(in tons of CO₂ equivalent per million € invested) 150 100 113

Carbon footprint



Coverage rate of ESG indicators

	Growth in the number of employees	% women on the board	% Signatories of the United Nations Global Compact	Carbon intensity	Scope 1 et 2 CO2 emissions
Fund	99%	100%	100%	100%	100%
Initial universe	94%	98%	98%	99%	99%

Legal disclaimer

This document is distributed for information purposes only and is primarily intended for subscribers of the UCI(s) presented. This is by no means a marketing document, and can not be equated with a recommendation or investment advice. This document may not be copied, distributed or communicated, directly or indirectly, to another person without the express consent of Eleva Capital. The sources used to carry out this reporting are considered reliable, however Eleva Capital declines all responsibility for any omission, error or inaccuracy. Eleva Capital accepts no responsibility for any direct or indirect losses caused by the use of the information provided in this document. The information presented in this document is simplified, for more information please refer to the KID and the prospectus of the relevant UCI available on our website (www.elevacapital.com). The figures quoted relate to past years and past performance is not a reliable indicator of future performance. The STOXX Europe Small 200 Index is the intellectual property (including registered trademarks) of STOXX Limited, Zurich, Switzerland ("STOXX"), Deutsche Börse Group or their licensors, which is used under license. The ELEVA Leaders Small & Mid Cap Europe fund is neither sponsored nor promoted, distributed or in any other manner supported by STOXX, Deutsche Börse Group or their licensors, research partners or data providers and STOXX, Deutsche Börse Group and their licensors, research partners or data providers do not give any warranty, and exclude any liability (whether in negligence or otherwise) with respect thereto generally or specifically in relation to any errors, omissions or interruptions in the STOXX Europe Small 200 Index or its data. The I share classes are not registered for marketing in Belgium and are offered under the private placement regime. The representative and paying agent in Switzerland is Société Générale, Paris, Zurich branch, Talacker 50, PO Box 5070, 8021 Zurich, Switzerland. The prospectus, the key investor information (KID), the articles, and the annual and semi-annual reports are available free of charge from the representative in Switzerland.

